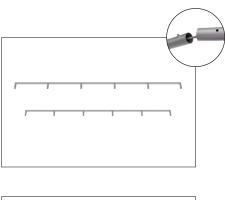


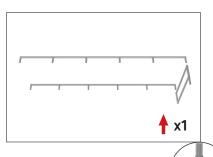
	Hardware													Lountertop		Graphics		Accessories		Shipping Case		
IFD-1	6		IFD-27	2								Yes / No		Single or Double-sided		IFD-31	2		CA900			
IFD-16	4		IFD-28	2			/			/		IFD-25	5		None					CA500		
IFD-20	2											IFD-26	2		Complete					NYLON BAG		
IFD-22	2														Split-ship							
IFD-23	2																					
No.	Quantity	Confirm	No.	Quantity	Confirm	No.	Quantity	Confirm	No.	Quantity	Confirm	No.	Quantity	Confirm		Confirm	No.	Quantity Co	nfirm	No.	Quantity	Confirm

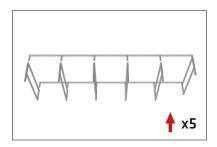
# Set Up Instructions

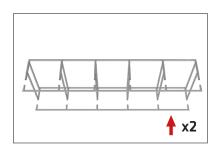
## **IFD-H-05F HARDWARE**

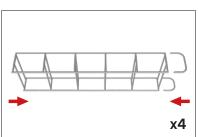
**Step 1:** Assemble base parts and poles by pressing and pushing together. Use hand tool when shown.

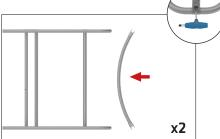


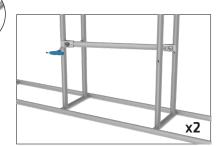




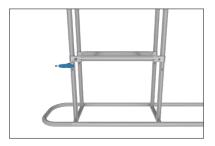












#### **SHELVES:**

(OPTIONAL) To add shelves to frame, position and level shelf on frame before tightening clamps down with hex tool.

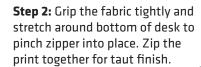
\*Shelves will only fit on the two outermost interior frame sections.

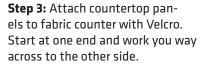


## Set Up Instructions

### **IFD-H-05F GRAPHIC & COUNTER TOP**

**Step 1:** Unzip print and slide print onto frame like a pillow case.





**Step 4:** Join counter top panels together front and back with black push-on clamps.

